


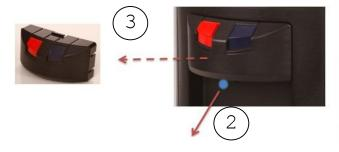


How to remove the faucet cover

1 Pull the transparent ring toward you.




- Then ,pull on the ring in a angle and keep the pressure downward
- 3 Slide the cover toward you





Position the lever on the actual faucets .

** They must be straight so that the push button when press down catches the faucet lever. **



Before placing back the cover, you could try by pressing on levers to see if water is coming out correctly.

5 Put back the cover, slide it into place.